













Features

- Wide input range 100~305V AC(Class I)
- Full power output at 70~100% Constant power mode operation
- Metal case with IP67, suitable for outdoor application
- Surge protection with 6KV/4KV (10KV/6KV optional)
- 3 in 1 dimming function (Dim to off and Isolation design)
- India (EESL) version with Input Over Voltage Protection can survive input voltage stress of 440Vac for 48 hours
- Protection functions: OVP/SCP/OCP/OTP
- Life time >50,000 hrs. and 5 years warranty

Applications

- Skyscraper lighting
- Street lighting
- Floodlight Lighting
- Stage lighting
- · Fishing lighting
- Horticulture lighting
- Bay lighting
- DMX power supply
- Type HL for use in class I, Division 2

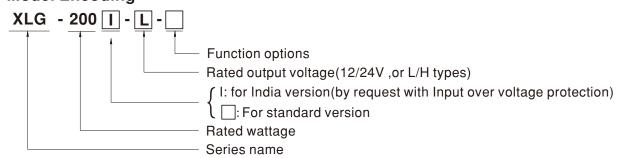
GTIN CODE

MW Search: https://www.meanwell.com/serviceGTIN.aspx

Description

XLG-200 series is a 200W LED AC/DC driver featuring the constant power mode. XLG-200 operates from 100~305VAC and offers models with different rated current ranging between 700mA and 16A. Thanks to the high efficiency up to 94%, with the fanless design, the entire series is able to operate for -40°C ~+90°C case temperature under free air convection. The design of metal housing and IP67 ingress protection level allows this series to fit both indoor and outdoor applications. Moreover the innovative environment-adaptive capability allows this series to reliably light on the LEDs for all kinds of application environments in almost any spots that may install LED luminaires in the world. XLG-200 series comply with the latest version of IEC61347/GB19510.1 and UL8750 international safety regulations. The output and dimming circuit are also completely in accordance with the new regulations with isolation to ensure the safety of both user and luminaire system during installation.

Model Encoding



Type	Function	Note		
Blank	Blank lo and Vo fixed.(For harsh environment)			
Α	lo adjustable via built-in potentiometer	In Stock		
AB	Io adjustable via built-in potentiometer + 3 in 1 dimming function (0~10Vdc, 10V PWM signal and resistance)	In Stock		

Note: 1.12V and 24V models without AB type

2.India version needs MOQ for production, please consult MEANWELL for detail



SPECIFICATION

MODEL		XLG-200 -12-	XLG-200 □-2	24- 🗌				
	DC VOLTAGE	12V	24V					
	CONSTANT CURRENT REGION Note.2	8.4~ 12V	16.8~ 24V					
	RATED CURRENT (Default)	16A	8.3A					
	RATED POWER	192W	199.2W					
	RIPPLE & NOISE (max.) Note.3		240mVp-p					
	CURRENT ADJ. RANGE	Adjustable for A-Type only (via the built-in po	otentiometer)					
		8 ~ 16A	4.15 ~ 8.3A					
DUTPUT	VOLTAGE TOLERANCE Note.4		±2.0%					
	LINE REGULATION	±0.5%	±0.5%					
	LOAD REGULATION	±2%	±1%					
	SETUP, RISE TIME Note.6	500ms, 100ms/230VAC, 1200ms, 100ms/1	15VAC					
	HOLD UP TIME (Typ.)	10ms/ 230VAC 10ms/ 115VAC						
	VOLTAGE RANGE Note.5	100 ~ 305VAC 142 ~ 431VDC						
	VOLTAGE RANGE Note.5	(Please refer to "STATIC CHARACTERISTIC" section)						
	FREQUENCY RANGE	47 ~ 63Hz						
	POWER FACTOR	$PF \! \ge \! 0.97/115 VAC, PF \! \ge \! 0.95/230 VAC, PF \! \ge \! 0.92/277 VAC \underbrace{@}_{full} load$						
	TOTAL HARMONIC DISTORTION	THD< 10%(@load≧50%/115VC,230VAC;	@load≧75%/277VAC)					
NPUT	EFFICIENCY (Typ.)	92% 94%						
	AC CURRENT	2.2A/115VAC 1.1A/230VAC 0.9A/277VAC						
	INRUSH CURRENT(Typ.)	COLD START 65A(twidth=550µs measured at 50% Ipeak) at 230VAC; Per NEMA 410						
	MAX. No. of PSUs on 16A	O write (circuit basels as of two a D) (O write (c	::*h					
	CIRCUIT BREAKER	3 units (circuit breaker of type B) / 6 units (c	circuit breaker of type C) at 230VAC					
	LEAKAGE CURRENT	<0.75mA / 277VAC						
	NO LOAD	No look name	atandand con !					
	POWER CONSUMPTION	No load power consumption <0.5W(for	standard version)					
		95 ~ 108%						
	OVER CURRENT	Hiccup mode or constant current limiting, re-	covers automatically after fault condition	is removed				
	SHORT CIRCUIT	Hiccup mode or constant current limiting, red	· · · · · · · · · · · · · · · · · · ·					
ROTECTION	CHOICE CIRCOTT	13.5 ~ 18V	27 ~ 34V	0.000000				
ricordonion	OVER VOLTAGE	13.5 ~ 18V 27 ~ 34V Shut down output voltage, re-power on to recover						
		320 ~ 390VAC (Shut down output voltage when		ne recovers automatically after fault condition is remov				
	INPUT OVER VOLTAGE Note.7	320 ~ 390VAC (Shut down output voltage when the input voltage exceeds protection voltage, recovers automatically after fault condition is removed) Can survive input voltage stress of 440Vac for 48 hours						
	OVER TEMPERATURE	Shut down output voltage, re-power on to recover						
	WORKING TEMP.	Tcase=-40 ~ +90°C (Please refer to "OUTP						
	MAX. CASE TEMP.	,	OT EOAD VS TEIMI ENATONE Section)					
		Tcase=+90°C						
NVIRONMENT	WORKING HUMIDITY STORAGE TEMP., HUMIDITY	20 ~ 95% RH non-condensing -40 ~ +80°C, 10 ~ 95% RH						
INVINCINILIAI	TEMP. COEFFICIENT							
	VIBRATION	±0.03%/°C (0~60°C)						
	VIDICATION	10 ~ 500Hz, 5G 12min./1cycle, period for 72min. each along X, Y, Z axes						
	SAFETY STANDARDS Note.7	UL8750(type"HL"), CSA C22.2 No. 250.13-12; ENEC BS EN/EN61347-1, BS EN/EN61347-2-13 independent, BS EN/EN62384; GB19510.1, GB19510.14; EAC TP TC 004; J61347-1(H29), J61347-2-13(H29), KC61347-1, KC61347-2-13, IS15885(Part2/Sec13)(for XLG-2001 type only);						
		NOM-058-SCFI-2017(except for Blank type);IP67 approved						
EMC	WITHSTAND VOLTAGE	I/P-O/P:3.75KVAC I/P-FG:2KVAC O/F						
SAFETY &	ISOLATION RESISTANCE	I/P-O/P, I/P-FG, O/P-FG:100M Ohms / 500						
	ISOLATION RESISTANCE	Parameter	Standard	Test Level/Note				
		Conducted	BS EN/EN55015(CISPR15) ,GB/T 17					
	EMC EMISSION	Radiated						
	EWIC EWIGSTON		BS EN/EN55015(CISPR15) ,GB/T 17					
		Harmonic Current	BS EN/EN61000-3-2 ,GB17625.1	Class C @load≥50%				
		Voltage Flicker	BS EN/EN61000-3-3					
		BS EN/EN61547	04	T41				
		Parameter	Standard	Test Level/Note				
		ESD	BS EN/EN61000-4-2	Level 3, 8KV air ; Level 2, 4KV contact				
	EMC IMMUNITY	Radiated	BS EN/EN61000-4-3	Level 3				
	EMC IMMUNITY	EFT/Burst	BS EN/EN61000-4-4	Level 3				
		Surge	BS EN/EN61000-4-5	4KV/Line-Line 6KV/Line-Earth(6K/10K option)				
		Conducted	BS EN/EN61000-4-6	Level 3				
		Magnetic Field	BS EN/EN61000-4-8	Level 4				
		Voltage Dips and Interruptions	BS EN/EN61000-4-11	>95% dip 0.5 periods, 30% dip 25 periods,				
	MTBF			>95% interruptions 250 periods				
THERS		2300.1K hrs min. Telcordia SR-332 (Bello	core); 200.7Khrs min. MIL-HDBK-217	F (23 (-)				
OTHERS	DIMENSION	199*63*35.5mm (L*W*H)						
OTE	PACKING 1 All parameters NOT specially	0.85Kg;16pcs /14.2Kg /0.75CUFT	rated current and 25% of ambient town	peratura				
NOTE	 All parameters NOT specially mentioned are measured at 230VAC input, rated current and 25[™]C of ambient temperature. Please refer to "DRIVING METHODS OF LED MODULE". 							
	3. Ripple & noise are measured at 20MHz of bandwidth by using a 12" twisted pair-wire terminated with a 0.1uf & 47uf parallel capacitor.							
	I / Informed i included and !	Tolerance : includes set up tolerance, line regulation and load regulation. De-rating may be needed under low input voltages. Please refer to "STATIC CHARACTERISTIC" sections for details.						
	5. De-rating may be needed un	6. Length of set up time is measured at first cold start. Turning ON/OFF the driver may lead to increase of the set up time.						
	De-rating may be needed up Length of set up time is mea		 Input over voltage only for XLG-200 I series ,and I series without UL/CSA certificate. The driver is considered as a component that will be operated in combination with final equipment. Since EMC performance will be affected by the 					
	5. De-rating may be needed up 6. Length of set up time is mea 7. Input over voltage only for X	(LG-200 I series ,and I series without UL/CS/		erformance will be affected by the				
	De-rating may be needed up 6. Length of set up time is mea 7. Input over voltage only for X 8. The driver is considered as complete installation, the fin.	(LG-200 I series ,and I series without UL/CS/ a component that will be operated in combin all equipment manufacturers must re-qualify	ation with final equipment. Since EMC p EMC Directive on the complete installation					
	De-rating may be needed up Length of set up time is mea Input over voltage only for X The driver is considered as complete installation, the fin (as available on https://www.	(LG-200 I series ,and I series without UL/CS, a component that will be operated in combin lal equipment manufacturers must re-qualify! meanwell.com//Upload/PDF/EMI statement	ation with final equipment. Since EMC p EMC Directive on the complete installation t en.pdf)	on again.				
	De-rating may be needed up 6. Length of set up time is mea 7. Input over voltage only for X 8. The driver is considered as complete installation, the fin (as available on https://www 9. This series meets the typica 10. Please refer to the warrant to the variant process.	KLG-2001 series, and I series without UL/CS, a component that will be operated in combin all equipment manufacturers must re-qualify meanwell.com//Upload/PDF/EMI_statement, Il life expectancy of >50,000 hours of operatic ty statement on MEAN WELL's website at hit	nation with final equipment. Since EMC p EMC Directive on the complete installation t_en.pdf) on when Tcase, particularly (tc) point (or tp://www.meanwell.com	on again. TMP, per DLC), is about 75℃ or less.				
	De-rating may be needed up Length of set up time is mea T. Input over voltage only for X The driver is considered as complete installation, the fin (as available on https://www This series meets the typica Delease refer to the warrant The ambient temperature of the series.	KLG-200 I series, and I series without UL/CS, a component that will be operated in combin all equipment manufacturers must re-qualify meanwell.com//Upload/PDF/EMI_statement all life expectancy of >50,000 hours of operatit by statement on MEAN WELL's website at hit derating of 3.5°C/1000m with fanless models	tation with final equipment. Since EMC p EMC Directive on the complete installating en.pdf) on when Tcase, particularly (to point (or tp://www.meanwell.com and of 5°C/1000m with fan models for o	on again. TMP, per DLC), is about 75° C or less. perating altitude higher than 2000m(6500ft).				
	5. De-rating may be needed up 6. Length of set up time is mea 7. Input over voltage only for X 8. The driver is considered as complete installation, the fin (as available on https://www 9. This series meets the typica 10. Please refer to the warrant 11. The ambient temperature of 12. Products sourced from the	KLG-200 I series and I series without UL/CS/ a component that will be operated in combin all equipment manufacturers must re-qualify I meanwell.com//Upload/PDF/EMI_statement al life expectancy of >50,000 hours of operation by statement on MEAN WELL's website at htt berating of 3.5°C/1000m with fanless models . Americas regions may not have the CCC/PS	ation with final equipment. Since EMC p EMC Directive on the complete installatit _en.pdf) on when Tcase, particularly (tc) point (or tp://www.meanwell.com and of 5°C/1000m with fan models for o SE/BIS/KC logo. Please contact your ME	on again. TMP, per DLC), is about 75°C or less. perating altitude higher than 2000m(6500ft). AN WELL sales for more information.				
	5. De-rating may be needed up 6. Length of set up time is mea 7. Input over voltage only for X 8. The driver is considered as complete installation, the fin (as available on https://www 9. This series meets the typica 10. Please refer to the warrant 11. The ambient temperature c 12. Products sourced from the 13. For any application note ar https://www.meanwell.com.	KLG-200 I series, and I series without UL/CS, a component that will be operated in combin all equipment manufacturers must re-qualify meanwell.com//Upload/PDF/EMI_statement il life expectancy of >50,000 hours of operatity statement on MEAN WELL's website at hit derating of 3.5℃/1000m with fanless models Americas regions may not have the CCC/PS in dIP water proof function installation caution //Upload/PDF/LED_EN.pdf	tation with final equipment. Since EMC p EMC Directive on the complete installating the period of the complete installating the point (or the period of the complete installating) on when Tease, particularly (to) point (or to) the point (or to) point (or	on again. TMP, per DLC), is about 75°C or less. perating altitude higher than 2000m(6500ft). AN WELL sales for more information. ing.				
	5. De-rating may be needed up 6. Length of set up time is mer 7. Input over voltage only for X 8. The driver is considered as complete installation, the fin (as available on https://www 9. This series meets the typica 10. Please refer to the warrant 11. The ambient temperature of 12. Products sourced from the 13. For any application note are https://www.meanwell.com. 14. To fulfill requirements of the first products of the control of th	KLG-200 I series, and I series without UL/CS, a component that will be operated in combin all equipment manufacturers must re-qualify meanwell.com//Upload/PDF/EMI_statement il life expectancy of >50,000 hours of operatity statement on MEAN WELL's website at hit derating of 3.5℃/1000m with fanless models Americas regions may not have the CCC/PS in dIP water proof function installation caution //Upload/PDF/LED_EN.pdf	ation with final equipment. Since EMC p EMC Directive on the complete installatir Len.pdf) on when Tcase, particularly (tc) point (or tp://www.meanwell.com and of 5°C/1000m with fan models for o SE/BIS/KC logo. Please contact your ME t, please refer our user manual before us ELED driver can only be used behind as	on again. TMP, per DLC), is about 75°C or less. perating altitude higher than 2000m(6500ft). AN WELL sales for more information.				

200W Constant Voltage + Constant Current LED Driver

200W Constant Power Mode LED Driver

MODEL		XLG-200 -L-	XLG-200 □-H-				
	RATED CURRENT (Default)	700mA	3500mA				
	RATED POWER	200W	200W				
	CONSTANT CURRENT REGION Note.2	142 ~285V	27 ~ 56V				
	FULL POWER CURRENT RANGE	700~1050mA	3500~5550mA				
OUTPUT	OPEN CIRCUIT VOLTAGE (max.)	300V	60V				
	CURRENT ADJ. RANGE	Adjustable for A/AB-Type only (via the bu	ilt-in potentiometer)				
	CURRENT ADJ. RANGE	350~1050mA	1750~5550mA				
	CURRENT RIPPLE	3.0%(@ Load≥50% rated voltage)					
	CURRENT TOLERANCE	±5%					
	SET UP TIME Note.4	500ms/230VAC, 1200ms/115VAC					
	VOLTAGE RANGE Note.3	100 ~ 305VAC 142VDC ~ 431VDC					
	TOLIAGE HANGE Note.5	(Please refer to "STATIC CHARACTERISTIC" ang " DRIVING METHODS OF LED MODULE"section)					
	FREQUENCY RANGE	47 ~ 63Hz					
	POWER FACTOR (Typ.)	$PF \ge 0.97 / 115VAC$, $PF \ge 0.95 / 230VAC$, $PF \ge 0.92 / 277VAC$ at full load					
		(Please refer to "Power Factor Characteristic" section)					
	TOTAL HARMONIC DISTORTION	THD< 10% (@ load ≥ 50% at 115VAC/2	,				
		Please refer to "TOTAL HARMONIC DISTORTION (THD)" section					
INPUT	EFFICIENCY (Typ.)	94%	93%				
	AC CURRENT (Typ.)		0.9A / 277VAC				
	INRUSH CURRENT(Typ.)	COLD START 65A(twidth=550μs measured	at 50% Ipeak) at 230VAC; Per NEMA 410				
	MAX. NO. of PSUs on 16A	3 unit(circuit breaker of type B) / 6 units(c	circuit breaker of type C) at 230VAC				
	CIRCUIT BREAKER						
	LEAKAGE CURRENT	<0.75mA / 277VAC					
	STANDBY POWER CONSUMPTION	Standby power consumption <0.5W for AB-Type(Dimming OFF)(for standard version)					
	SHORT CIRCUIT	Hiccup mode or Constant current limiting	recovers automatically after fault condition	n is removed			
	OHORT OIRCOTT	301 ~ 360V 61 ~ 85V					
	OVER VOLTAGE	Shut down output voltage, re-power on to recovery					
PROTECTION		320 ~ 390VAC. (Shut down output voltage when the input voltage exceeds protection voltage recovers automatically after fault condition is removed.)					
	INPUT OVER VOLTAGE Note.5	Can survive input voltage stress of 440Vac for 48 hours					
	OVER TEMPERATURE	Shut down output voltage, re-power on to recover					
	WORKING TEMP.	Tcase=-40 ~ +90°C (Please refer to "OUTPUT LOAD vs TEMPERATURE" section)					
	MAX. CASE TEMP.	Tcase=+90°C					
ENVIDONMENT.	WORKING HUMIDITY	20 ~ 95% RH non-condensing					
ENVIRONMENT	STORAGE TEMP., HUMIDITY	-40 \sim +80 $^{\circ}$ C, 10 \sim 95% RH non-condensing					
	TEMP. COEFFICIENT	±0.03%/°C (0 ~ 60°C)					
	VIBRATION	10 ~ 500Hz, 5G 12min./1cycle, period for	72min. each along X, Y, Z axes				
		UL8750(type"HL"), CSA C22.2 No. 250.13-1:	2; BS EN/ENEC BS EN/EN61347-1, BS EN/EN	N61347-2-13 independent, BS EN/EN62384;GB19510.1			
	SAFETY STANDARDS Note.5	0510010.11,ENO 11 10 001, 001011 1(1120),001011 1,1001011 1,1001011 1,1001011 1,1001011 1,1001011 1,1001011 1,					
		NOM-058-SCFI-2017(except for Blank type);IP67 approved					
SAFETY &	WITHSTAND VOLTAGE	I/P-O/P:3.75KVAC I/P-FG:2KVAC O/P-FG:1.5KVAC					
EMC	ISOLATION RESISTANCE	I/P-O/P, I/P-FG, O/P-FG:100M Ohms /					
	EMC EMISSION	•	EN61000-3-2 Class C (@ load≥50%); BS				
		Parameter	Standard P.O. F.N.(F.N. F.O.A.F.(OLORDAF), O.D.(F.A.F.)	Test Level/Note			
	EMC EMISSION	Conducted	BS EN/EN55015(CISPR15) ,GB/T 1				
		Radiated	BS EN/EN55015(CISPR15), GB/T 1				
		Harmonic Current	BS EN/EN61000-3-2 ,GB17625.1	Class C @load≥50%			
	EMC IMMUNITY	Voltage Flicker	BS EN/EN61000-3-3				
		BS EN/EN61547	Ctandand	Took Love I/Note			
		Parameter ESD	Standard DC EN/EN/C4000 4.2	Test Level/Note			
			BS EN/EN61000-4-2	Level 3, 8KV air ; Level 2, 4KV contact			
		Radiated EFT/Burst	BS EN/EN61000-4-3				
			BS EN/EN61000-4-4	Level 3			
		Surge	BS EN/EN61000-4-5	4KV/Line-Line 6KV/Line-Earth(6K/10K option			
		Conducted	BS EN/EN61000-4-6	Level 3			
		Magnetic Field	BS EN/EN61000-4-8	Level 4 >95% dip 0.5 periods, 30% dip 25 periods,			
		Voltage Dips and Interruptions	BS EN/EN61000-4-11	>95% interruptions 250 periods			
	MTBF	2300.1K hrs min. Telcordia SR-332 (Bellcore); 200.7Khrs min. MIL-HDBK-217F (25°C)					
		199*63*35.5mm (L*W*H)					
OTHERS	DIMENSION	199*63*35.5mm (L*W*H)					
OTHERS	DIMENSION PACKING	199*63*35.5mm (L*W*H) 0.85Kg;16pcs/14.2Kg/0.75CUFT					

- 2. Please refer to "DRIVING METHODS OF LED MODULE".

 3. De-rating may be needed under low input voltages. Please refer to "STATIC CHARACTERISTIC" sections for details.

 4. Length of set up time is measured at first cold start. Turning ON/OFF the driver may lead to increase of the set up time.

 5. Input over voltage only for XLG-200 I series and I series without UL/CSA certificate.

 6. The driver is considered as a component that will be operated in combination with final equipment. Since EMC performance will be affected by the complete installation, the final equipment manufacturers must re-qualify EMC Directive on the complete installation again.

 (as available on https://www.meanwell.com//Upload/PDF/EMI_statement_en.pdf)

 7. This series meets the typical life expectancy of >50,000 hours of operation when Tcase, particularly (to point (or TMP, per DLC), is about 75°C or less.

 8. Please refer to the warranty statement on MEAN WELL's website at http://www.meanwell.com

 9. The ambient temperature derating of 3.5°C/1000m with fanless models and of 5°C/1000m with fan models for operating altitude higher than 2000m(6500ft).

 10. To fulfill requirements of the latest ErP regulation for lighting fixtures, this LED driver can only be used behind a switch without permanently connected to the mains.

- the mains.

 11. Products sourced from the Americas regions may not have the CCC/PSE/BIS/KC logo. Please contact your MEAN WELL sales for more information.

 12. For any application note and IP water proof function installation caution, please refer our user manual before using.
 https://www.meanwell.com/Upload/PDF/LED_EN.pdf

 13. Ripple & noise are measured at 20MHz of bandwidth by using a 12" twisted pair-wire terminated with a 0.1uf & 47uf parallel capacitor.

 14. To fulfill requirements of the latest ErP regulation for lighting fixture, this LED driver can only be used behind a switch without permanently connected to the mains.

 15. If you need the NOM (Mexico) certificate, Please contact MEAN WELL sales representative for details.

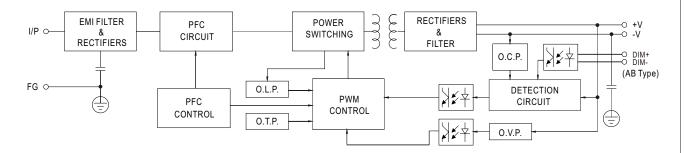
 Product Lightility Discipling**: For Idealided information, please refer to biths: //www.meanwell.com/service/Discipling** psy.

- X Product Liability Disclaimer : For detailed information, please refer to https://www.meanwell.com/serviceDisclaimer.aspx



■ BLOCK DIAGRAM

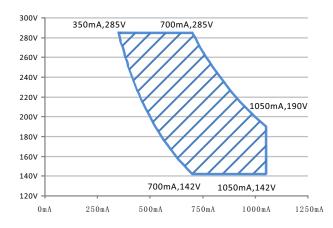
PFC fosc: 50~120KHz PWM fosc: 60~130KHz



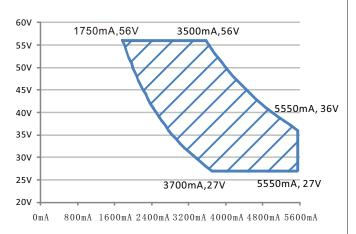
■ DRIVING METHODS OF LED MODULE

% I-V Operating Area

XLG-200-L



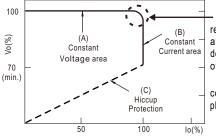
Recommend Performance Region



Recommend Performance Region

XLG-200-12,24

** This series is able to work in either Constant Current mode (a direct drive way) or Constant Voltage mode (usually through additional DC/DC driver) to drive the LEDs.



 In the constant current region, the highest voltage at the output of the driver depends on the configuration of the end systems.

Should there be any compatibility issues, please please contact MEAN WELL.

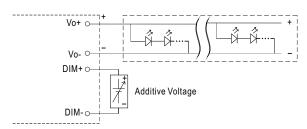
Typical output current normalized by rated current (%)

■ DIMMING OPERATION



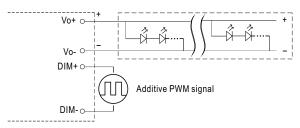
※ 3 in 1 dimming function (for AB-Type)

- Output constant current level can be adjusted by applying one of the three methodologies between DIM+ and DIM-:
 0 ~ 10VDC, or 10V PWM signal or resistance.
- Direct connecting to LEDs is suggested. It is not suitable to be used with additional drivers.
- Dimming source current from power supply: 100 μ A (typ.)



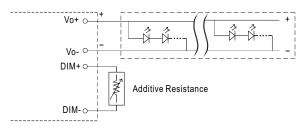
"DO NOT connect "DIM- to Vo-"

Applying additive 10V PWM signal (frequency range 100Hz ~ 3KHz):

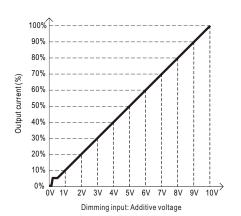


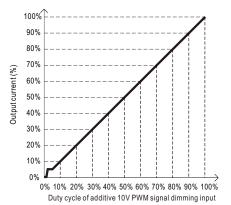
"DO NOT connect "DIM- to Vo-"

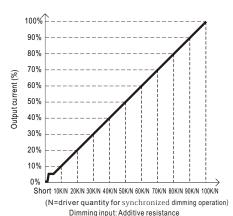
Applying additive resistance:



"DO NOT connect "DIM- to Vo-"





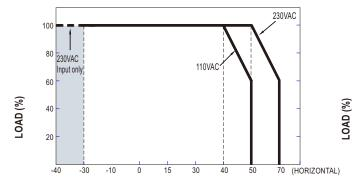


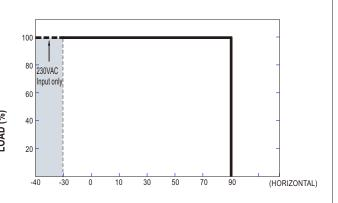
Note: 1. Min. dimming level is about 8% and the output current is not defined when 0% < Iout < 8%.

2. The output current could drop down to 0% when dimming input is about $0k\Omega$ or 0Vdc, or 10V PWM signal with 0% duty cycle.



■ OUTPUT LOAD vs TEMPERATURE





AMBIBS EN/ENT TEMPERATURE,Ta (°C)

Tcase (°C)

If XLG-200 operates in Constant Power mode with the rated current the maximum workable Ta is $50\,^{\circ}\mathrm{C}$ (Typ. 230VAC) or $40\,^{\circ}\mathrm{C}$ (typ.110VAC) Below 110VAC@30°C may retry to 2nd setup

■ STATIC CHARACTERISTIC

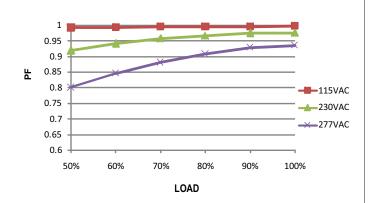
100 60 50 40 100 110 180 200 220 240 260 280 INPUT VOLTAGE (V) 60Hz

■ POWER FACTOR (PF) CHARACTERISTIC

※ Tcase at 75°

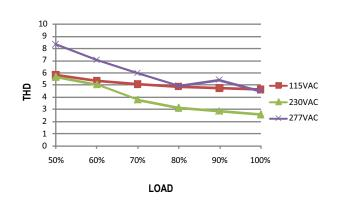
C

Constant Current Mode



■ TOTAL HARMONIC DISTORTION (THD)

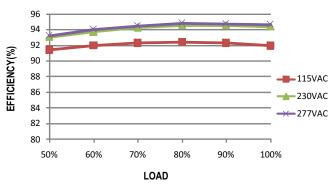
※ XLG-200-L Model. Tcase at 75°C



■ EFFICIENCY vs LOAD

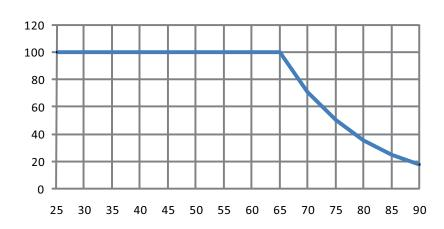
XLG-200 series possess superior working efficiency that up to 94% can be reached in field applications.

※ XLG-200-L Model. Tcase at 75°C



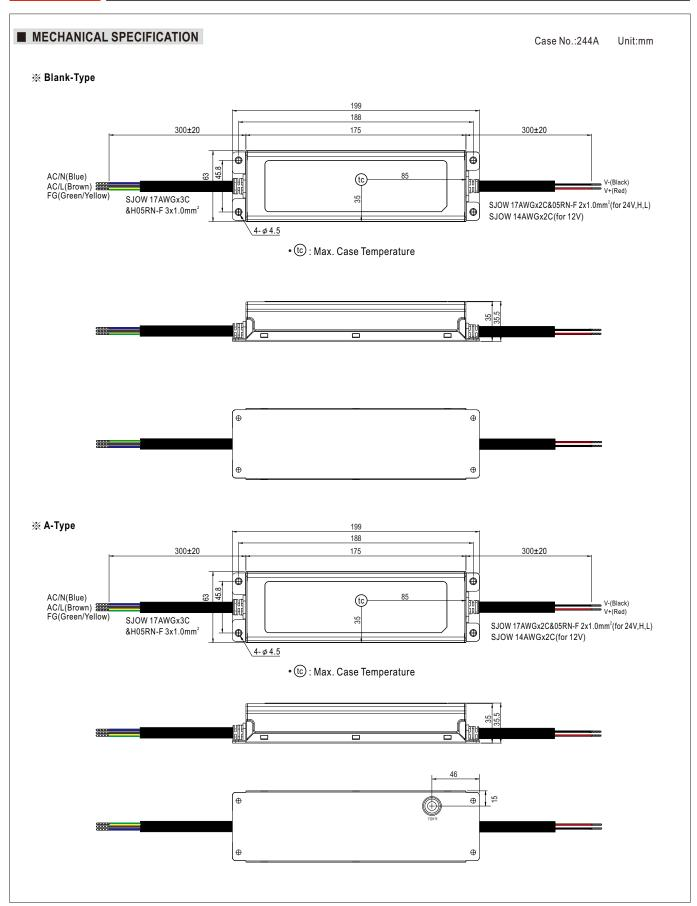
■ LIFE TIME



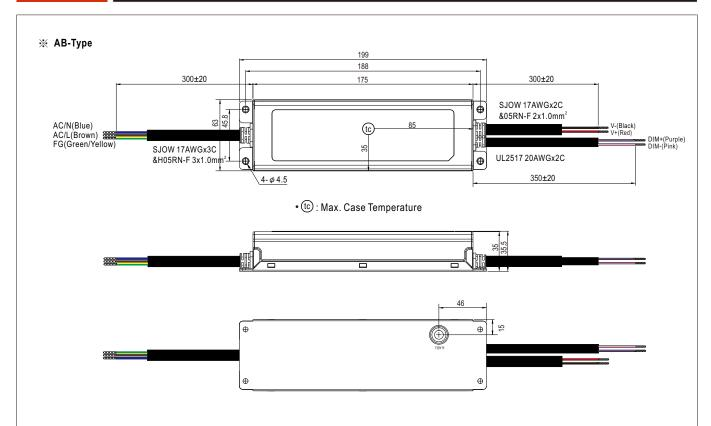


Tcase (°€)

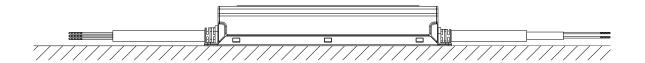








■ Recommend Mounting Direction



■ INSTALLATION MANUAL

Please refer to: http://www.meanwell.com/manual.html